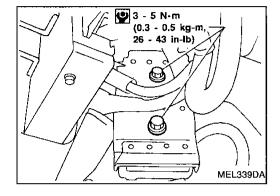
SUPER MULTIPLE JUNCTION (SMJ)

Disconnecting and Connecting

- SMJ is located on left side of dash.
- To disconnect SMJ, loosen fixing bolt.



 To install SMJ, tighten bolts until orange "full-tight" mark appears and then retighten to specified torque as required.

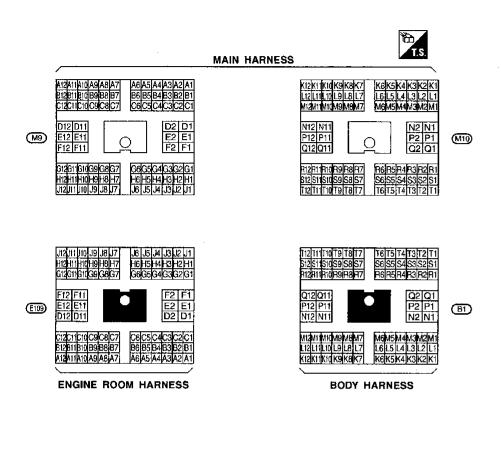
⊚ :3 - 5 N·m

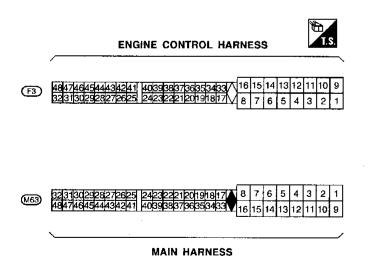
(0.3 - 0.5 kg-m, 26 - 43 in-lb)

CAUTION:

Do not overtighten bolts, otherwise, they may be damaged.

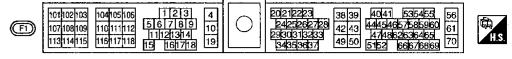
Terminal Arrangement





Terminal Arrangement

ECM (ECCS CONTROL MODULE)



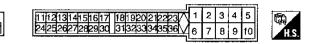
View from harness side

A/T CONTROL UNIT



View from harness side

SMART ENTRANCE CONTROL UNIT



View from harness side