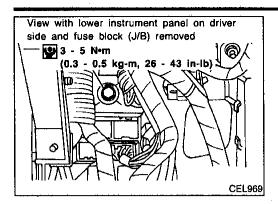
SUPER MULTIPLE JUNCTION (SMJ)



Installation

To install SMJ, tighten bolts until orange "fulltight" mark appears and then retighten to specified torque as required.

(9 : 3 - 5 N⋅m (0.3 - 0.5 kg-m, 26 - 43 in-lb)

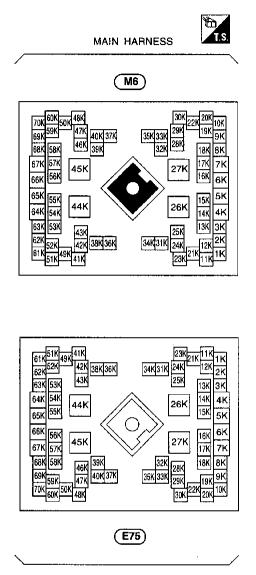
CAUTION:

Do not overtighten bolts, otherwise, they may be damaged.

Terminal Arrangement

NCEL0147

.

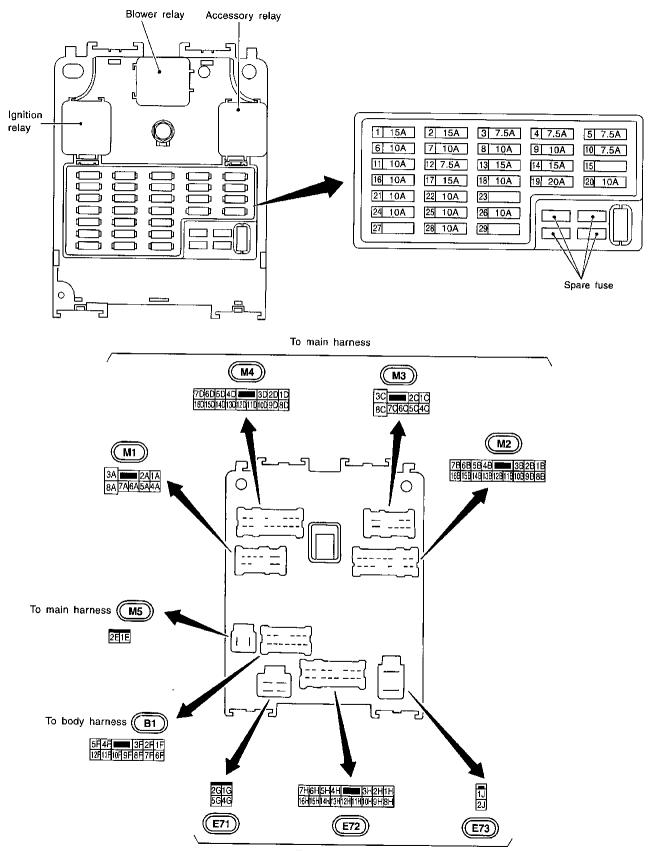


ENGINE ROOM HARNESS

Terminal Arrangement

NCEL0148

Terminal Arrangement

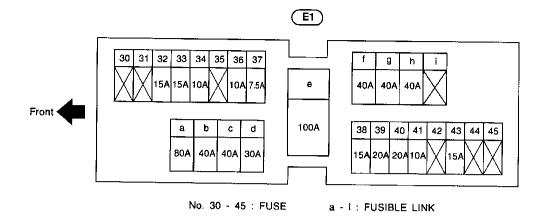


To engine room harness

FUSE AND FUSIBLE LINK BOX

Terminal Arrangement

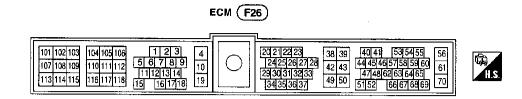




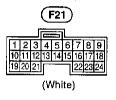
CEL972

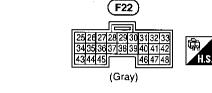
Terminal Arrangement

NCEL0150

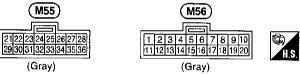


TCM (TRANSMISSION CONTROL MODULE)





A/C AUTO AMP.





SMART ENTRANCE CONTROL UNIT



,

J/C-3 (M43) (Diode)

0 123456 (White)

Image: second second

CEL974

NCEL0160