Edition: August 2042 QUICK REFERENCE INDEX				
Edition: August 2013				
Revision: August 2013	A GENERAL INFORMAT B ENGINE			
Pub. No. SM14E00A35U0	B ENGINE	EM Engine Mechanical  LU Engine Lubrication System		
		LU Engine Lubrication System CO Engine Cooling System		
		EC Engine Control System		
		FL Fuel System		
		EX Exhaust System		
		STR Starting System		
		ACC Accelerator Control System		
	C HYBRID	HBC Hybrid Control System		
	•	HBB Hybrid Battery System		
		HBR Hybrid Brake System		
	D TRANSMISSION & D			
	LINE	TM Transaxle & Transmission		
		DLN Driveline		
		FAX Front Axle		
		RAX Rear Axle		
	E SUSPENSION	FSU Front Suspension		
		RSU Rear Suspension		
		SCS Suspension Control System		
		WT Road Wheels & Tires		
	F BRAKES	BR Brake System		
		PB Parking Brake System		
		BRC Brake Control System		
	G STEERING	ST Steering System		
		STC Steering Control System		
NISSAN	H RESTRAINTS	SB Seat Belt		
INIDOMIN		SBC Seat Belt Control System		
MAXIMA		SR SRS Airbag		
		SRC SRS Airbag Control System		
	I VENTILATION, HEATER & AIR CONDITIONER	· · · · · · · · · · · · · · · · · · ·		
MODEL A35 SERIES		HA Heater & Air Conditioning System		
		HAC Heater & Air Conditioning Control System		
	J BODY INTERIOR	INT Interior		
		IP Instrument Panel		
		SE Seat		
	K DODY EXTERIOR	ADP Automatic Drive Positioner		
	K BODY EXTERIOR, DOORS, ROOF & VE	DLK Door & Lock		
	SECURITY	SEC Security Control System		
		GW Glass & Window System PWC Power Window Control System		
		PWC Power Window Control System  RF Roof		
		EXT Exterior		
		BRM Body Repair Manual		
	L DRIVER CONTROLS			
	L DINVERTOONTHOLD	EXL Exterior Lighting System		
		INL Interior Lighting System		
		WW Wiper & Washer		
		DEF Defogger		
		HRN Horn		
All rights reserved. No part	M ELECTRICAL & POW			
of this Service Manual may	CONTROL	BCS Body Control System		
be reproduced or stored in a		LAN LAN System		
•		PCS Power Control System		
retrieval system, or transmit-		CHG Charging System		
ted in any form, or by any		PG Power Supply, Ground & Circuit Elements		
means, electronic, mechani-	N DRIVER INFORMATION			
cal, photo-copying, record-	MULTIMEDIA	WCS Warning Chime System		
ing or otherwise, without the		SN Sonar System		
prior written permission of		AV Audio, Visual & Navigation System		
Nissan North America, Inc.	O CRUISE CONTROL	CCS Cruise Control System		
,	P MAINTENANCE	MA Maintenance		

A B C

D

F G

<u>H</u>

J

L M

N

O P

# **FOREWORD**

This manual contains maintenance and repair procedures for the 2014 NISSAN Maxima.

In order to assure your safety and the efficient functioning of the vehicle, this manual should be read thoroughly. It is especially important that the PRECAUTIONS in the GI section be completely understood before starting any repair task.

All information in this manual is based on the latest product information at the time of publication. The right is reserved to make changes in specifications and methods at any time without notice.

### IMPORTANT SAFETY NOTICE

The proper performance of service is essential for both the safety of the technician and the efficient functioning of the vehicle.

The service methods in this Service Manual are described in such a manner that the service may be performed safely and accurately. Service varies with the procedures used, the skills of the technician and the tools and parts available. Accordingly, anyone using service procedures, tools or parts which are not specifically recommended by NISSAN must first be completely satisfied that neither personal safety nor the vehicle's safety will be jeopardized by the service method selected.





#### PLEASE HELP MAKE THIS SERVICE MANUAL BETTER!

Your comments are important to NISSAN and will help us to improve our Service Manuals. Use this form to report any issues or comments you may have regarding our Service Manuals. Please print this form and type or write your comments below. Mail or fax to:

Nissan North America, Inc. Technical Service Information 39001 Sunrise Drive, P.O. Box 9200 Farmington Hills, MI USA 48331 FAX: (248) 488-3880

SERVICE MANUAL: Model:		Year:				
PUBLICATION N	O. (Refer to Quick Reference Index):					
Please describe a	any Service Manual issues or problems	ems in detail:				
Page number(s) _	Note: Please inclu	ude a copy of each page	e, marked with your comments.			
	diagnosis procedures logical and eas	, ,	•			
· -	the issue or problem in detail:					
_	on of the manual clear and easy to f	,	swer) YES NO			
What informatio repairing custon	n should be included in NISSAN Ser ner vehicles?	vice Manuals to better	support you in servicing or			
DATE:	YOUR NAME:		POSITION:			
DEALER:	DEALER NO.:	ADDRESS: _				
CITY:	STATE/PROV./COUNT	RY: ZIF	P/POSTAL CODE:			

### QUICK REFERENCE CHART: MAXIMA

### Engine Tune-up Data

#### INFOID:0000000010197446

### **GENERAL SPECIFICATIONS**

Cylinder arrangemen	t			V	/-6		
Displacement cm <sup>3</sup>	(cu in)			3,498 (	(213.45)		
Bore and stroke mr	m (in)			95.5 x 81.4 (	3.760 x 3.205)		
Valve arrangement				DOHC			
Firing order				1-2-3-4-5-6			
Number of piston ring	70	Compression			2		
Oil					1		
Number of main bear	rings				4		
Compression ratio				10	.6:1		
Compression pressure Standard				1,275 (1	3.0, 185)		
kPa (kg/cm <sup>2</sup> , psi)/300		Minimum		981 (10	0.0, 142)		
Ki a (Kg/Gill , p3i)/000	o ipini	Differential limit betw	een cylinders	98 (1	.0, 14)		
			FRONT	SEM713A			
Valve timing (Valve timing control	- "OFF")		POTATION OF THE PROPERTY OF TH	EXHAUST STAY STAY STAY			
					Unit: degree		
а	b	С	d	е	f		
0.40							

Drive Belt

70

10

50

-10

#### **DRIVE BELT**

240

240

Tension of drive belt	Drive belt tension is not necessary, as it is automatically adjusted by drive belt auto-tensioner.

# Spark Plug

#### SPARK PLUG

Unit: mm (in)

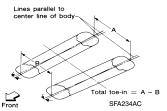
Make		DENSO
Standard type*		FXE22HR11
Gap	Standard	1.1 (0.043)
	Limit	1.4 (0.055)

<sup>\*:</sup> Always check with the Parts Department for the latest parts information.

### Front Wheel Alignment (Unladen\*)

INFOID:0000000010197445

Market			United Sta	tes/Canada	Mexico		
Tire size			P245/45R18	P245/40R19	P245/45R18	P245/40R19	
Camber		Minimum	-1°05' (-1.08°)	-1°10' (-1.17°)	-0°55'	(-0.92°)	
Degree minute (Decimal degree)	(LH)	Nominal	-0°20' (-0.33°)	-0°25' (-0.42°)	-0°10'	(-0.17°)	
(200a. aug.00)		Maximum	0°25' (0.42°)	0°20' (0.33°)	0°35'	(0.58°)	
		Minimum	-1°20' (-1.33°)	-1°25' (-1.42°)	-1°10'	(-1.17°)	
	(RH)	Nominal	-0°35' (-0.58°)	-0°40' (-0.67°)	-0°25'	(-0.42°)	
		Maximum	0°10' (0.17°)	0°05' (0.08°)	0°20'	(0.33°)	
	(RH) with respe	ect to (LH)	0°15' ± 0°33' (0.25°± 0.55°)				
Caster		Minimum	4°10' (4.17°)	4°15' (4.25°)	3°45'	(3.75°)	
Degree minute (Decimal degree)		Nominal	4°55' (4.92°)	5°00' (5.00°)	4°30'	(4.50°)	
(200		Maximum	5°40' (5.67°)	5°45' (5.75°)	5°15'	(5.25°)	
and		Maximum left and right dif- ference		0°33'	(0.55°)		
Kingpin inclination Degree minute (Decimal degree)			14°25'	(14.42°)	14°05'	(14.08°)	



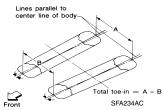
	Distance (A - B)	Minimum	Out 1 mm (Out 0.039 in)
		Nominal	In 1 mm (In 0.039 in)
Total toe-in		Maximum	In 3 mm (In 0.118 in)
iotai toe-iii	Angle (LH and RH) Degree minute	Minimum	Out 0°04′48" (Out 0.08°)
		Nominal	In 0°04′48″ (In 0.08°)
(Decir	(Decimal degree)	Maximum	In 0°14′24″ (In 0.24°)

<sup>\*:</sup> Fuel, engine coolant, and lubricants are full. Spare tire, jack, hand tools, and mats are in designated positions.

# Rear Wheel Alignment (Unladen\*1)

INFOID:0000000010197443

Market		United States*2	United States*3	Canada*2	Canada*3	Mexico
	Minimum	-0° 55′ (-0.92°)	-1° 02′ (-1.03°)	-0° 52′ (-0.87°)	−1° 02′ (−1.03°)	-0° 10′ (-0.17°)
Camber Degree minute (Decimal degree)	Nominal	-0° 25′ (-0.42°)	-0° 32′ (-0.53°)	-0° 22′ (-0.37°)	-0° 32′ (-0.53°)	0° 20′ (0.33°)
(20000000000000000000000000000000000000	Maximum	0° 05′ (0.08°)	-0° 02′ (-0.03°)	0° 08′ (0.13°)	-0° 02′ (-0.03°)	0° 50′ (0.83°)



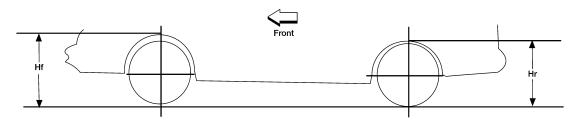
	Distance (A - B)	Minimum	Out 1.4 mm (Out 0.05 in)	Out 1.1 mm (Out 0.04 in)	Out 1.4 mm (Out 0.05 in)	Out 1.1 mm (Out 0.04 in)	Out 1.4 mm (Out 0.05 in)
С		Nominal	In 1.6 mm (In 0.06 in)	In 1.9 mm (In 0.07 in)	In 1.6 mm (In 0.06 in)	In 1.9 mm (In 0.07 in)	In 1.6 mm (In 0.06 in)
Total toe-in		Maximum	In 4.6 mm (In 0.18 ln)	In 4.9 mm (In 0.19 in)	In 4.6 mm (In 0.18 In)	In 4.9 mm (In 0.19 in)	In 4.6 mm (In 0.18 ln)
Angle Degre	A	Minimum	Out 0° 3′ 36″ (Out 0.06°)	Out 0° 2′ 24″ (Out 0.04°)	Out 0° 3′ 36″ (Out 0.06°)	Out 0° 2′ 24″ (Out 0.04°)	Out 0° 3′ 36″ (Out 0.06°)
	Angle (LH and RH) Degree minute (Decimal degree)	Nominal	In 0° 8′ 24″ (In 0.14°)	In 0° 9′ 36″ (In 0.16°)	In 0° 8′ 24″ (In 0.14°)	In 0° 9′ 36″ (In 0.16°)	In 0° 8′ 24″ (In 0.14°)
		Maximum	In 0° 20′ 24″ (In 0.34°)	In 0° 21′ 36″ (In 0.36°)	In 0° 20′ 24″ (In 0.34°)	In 0° 21′ 36″ (In 0.36°)	In 0° 20′ 24″ (In 0.34°)

<sup>\*1:</sup> Fuel, engine coolant, and lubricants are full. Spare tire, jack, hand tools, and mats are in designated positions.

# Wheelarch Height (Unladen\*1)

INFOID:0000000010197444

Unit: mm (in)



LEIA0085E

Market	United States	Canada	Mexico

<sup>\*2: 18&</sup>quot; tire.

<sup>\*3: 19&</sup>quot; tire.

Tire size	P245/ 45R18 <sup>*2</sup>	P245/ 45R18 <sup>*3</sup>	P245/ 40R19 <sup>*2</sup>	P245/ 45R18 <sup>*2</sup>	P245/ 45R18 <sup>*3</sup>	P245/ 40R19 <sup>*2</sup>	P245/ 45R18 <sup>*2</sup>	P245/ 40R19 <sup>*2</sup>
Front (Hf)	719 (28.31)	719 (28.31)	723 (28.46)	720 (28.35)	719 (28.31)	723 (28.46)	729 (28.70)	732 (28.82)
Rear (Hr)	728 (28.66)	727 (28.62)	730 (28.74)	728 (28.66)	727 (28.62)	730 (28.74)	747 (29.41)	750 (29.53)

<sup>\*1:</sup> Fuel, engine coolant, and lubricants are full. Spare tire, jack, hand tools, and mats are in designated positions.

## **Brake Specifications**

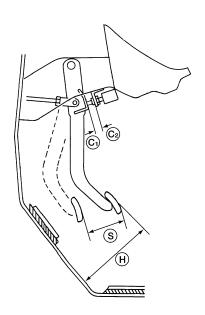
INFOID:0000000010197441

Unit: mm (in)

Brake model		Kiriu
	Cylinder bore diameter	57.15 (2.250)
Front brake	Pad length × width × thickness	123.6 × 47.5 × 11 (4.866 × 1.870 × 0.433)
	Rotor outer diameter × thickness	320 × 28 (12.598 × 1.102)
	Brake model	Kiriu
Rear brake	Cylinder bore diameter	34.93 (1.375)
	Pad length × width × thickness	83.0 × 33.0 × 8.5 (3.268 × 1.299 × 0.335)
	Rotor outer diameter × thickness	308 × 16 (12.126 × 0.630)
Master cylinder	Cylinder bore diameter	23.81 (0.937)
Control valve	Valve model	Electric brake force distribution
Brake booster	Booster model	Bosch

Brake Pedal

Unit: mm (in)



AWFIA0557ZZ

Brake pedal free height (H)	190.7 - 202.7 (7.51 - 7.98)
Brake pedal full stroke (S)	130.0 (5.12)
Clearance between brake pedal bracket (C1) and threaded end of stop lamp switch and ASCD cancel switch (C2)	0.74 - 1.96 (0.0291 - 0.0772)

<sup>\*2:</sup> Without top load sunroof

<sup>\*3:</sup> With top load sunroof

Front Disc Brake

Unit: mm (in)

Brake model		Kiriu
Brake pad	Standard thickness (new)	11.0 (0.433)
	Minimum thickness	2.0 (0.079)
Disc rotor	Standard thickness (new)	28.0 (1.102)
	Minimum thickness	26.0 (1.024)
	Thickness variation (measured at 8 positions)	0.015 (0.0006)
	Maximum runout (with it attached to the vehicle)	0.035 (0.0014)

Rear Disc Brake

Unit: mm (in)

Brake model		Kiriu
Droke ned	Standard thickness (new)	8.5 (0.335)
Brake pad	Minimum thickness	1.0 (0.039)
Disc rotor	Standard thickness (new)	16.0 (0.630)
	Minimum thickness	14.0 (0.551)
	Thickness variation (measured at 8 positions)	0.015 (0.0006)
	Maximum runout (with it attached to the vehicle)	0.05 (0.002)

### FOR USA AND CANADA: Fluids and Lubricants

INFOID:0000000010197433

Description -		Capacity (Approximate)		
		Metric	US measure	Imp measure
		75.6 ℓ	20 gal	16-5/8 gal
Engine oil Drain and refill	With oil filter change	4.8 ℓ	5-1/8 qt	4-1/4 qt
	Without oil filter change	4.5 <i>Q</i>	4-3/4 qt	4 qt
	Dry engine (Overhaul)	5.3 ℓ	5-5/8 qt	4-5/8 qt
Cooling system (with reservoir at MAX lev	vel)	9.0 ℓ	9-1/2 qt	7-7/8 qt
CVT fluid		10.2 ℓ	10-3/4 qt	9 qt
Power steering fluid (PSF)		1.0 ℓ	1-1/8 qt	7/8 qt
Brake fluid		_	_	_
Multi-purpose grease		_	_	_
Windshield washer fluid		4.5 ℓ	4-3/4 qt	4 qt
Air conditioning system re	efrigerant	$0.55 \pm 0.025 \ kg$	1.21 ± 0.055 lb	1.21 ± 0.055 lb
Air conditioning system oil		150 m ℓ	5.03 fl oz	5.03 fl oz

### FOR MEXICO: Fluids and Lubricants

INFOID:0000000010197436

Description		Capacity (Approximate)		
		Metric	US measure	Imp measure
Fuel		75.6 ℓ	20 gal	16-5/8 gal
Engine oil Drain and refill	With oil filter change	4.8 ℓ	5-1/8 qt	4-1/4 qt
	Without oil filter change	4.5 ℓ	4-3/4 qt	4 qt
	Dry engine (engine overhaul)	5.3 ℓ	5-5/8 qt	4 5/8 qt
Cooling system (v	vith reservoir at MAX level)	9.0 ℓ	9-1/2 qt	7-7/8 qt
CVT fluid		10.2 ℓ	10-3/4 qt	9 qt
Power steering fluid		1.0 ℓ	1-1/8 qt	7/8 qt
Brake fluid		_	_	_
Multi-purpose grease		_	_	_
Air conditioning system refrigerant		$0.55 \pm 0.025 \text{ kg}$	1.21 ± 0.055 lb	$1.21 \pm 0.055  lb$
Air conditioning system oil		150 m ℓ	5.03 fl oz	5.03 fl oz
Windshield washe	er fluid	4.5 ℓ	4-3/4 qt	4 qt