


Installation

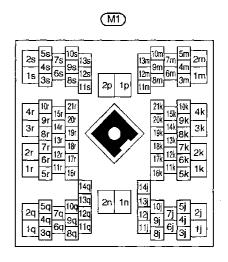
To install SMJ, tighten bolts until orange "fulltight" mark appears and then retighten to specified torque as required.

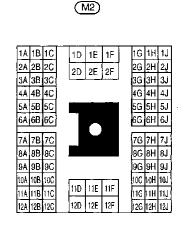
: 3 - 5 N·m (0.3 - 0.5 kg-m, 26 - 43 in-lb) CAUTION:

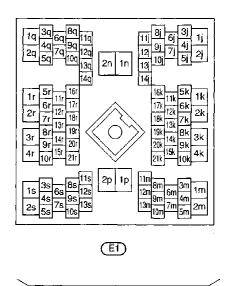
Do not overtighten bolts, otherwise, they may be damaged.

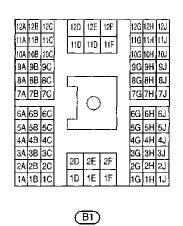
NAEL0147







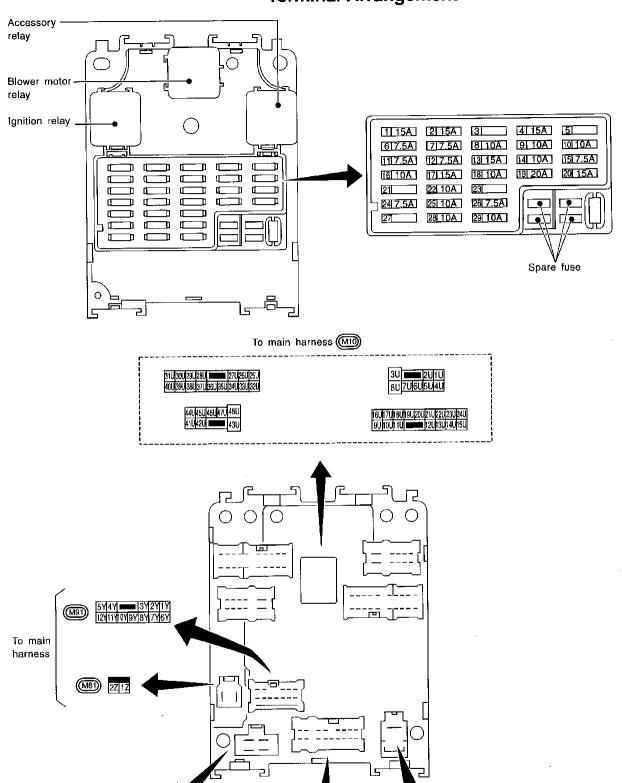




ENGINE ROOM HARNESS

BODY HARNESS

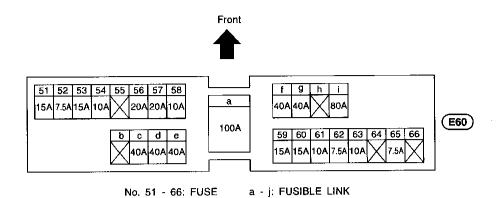
NAEL0148



To engine room harness

NAEL0149

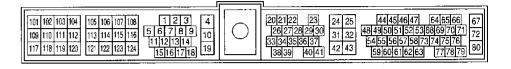
MEL634H



NAEL0150

ECM (ECCS CONTROL MODULE) (F24)







TCM (TRANSMISSION CONTROL MODULE) (M13)





ABS CONTROL UNIT (M54)





SMART ENTRANCE CONTROL UNIT (M16)



