

#### Installation

To install SMJ, tighten bolts until orange "fulltight" mark appears and then retighten to specified torque as required.

**❷**:3-5 N·m

(0.3 - 0.5 kg-m, 26 - 43 in-lb)

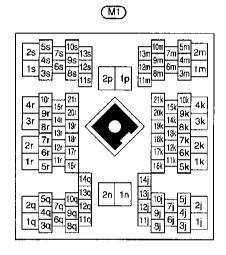
#### **CAUTION:**

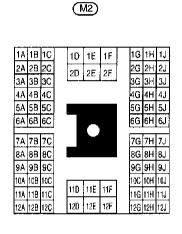
Do not overtighten bolts, otherwise, they may be damaged.

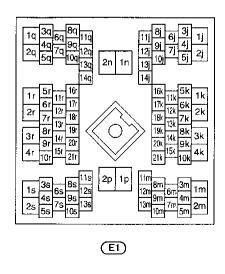
NBEL0147



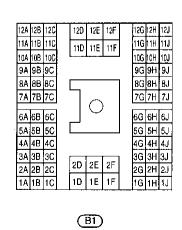






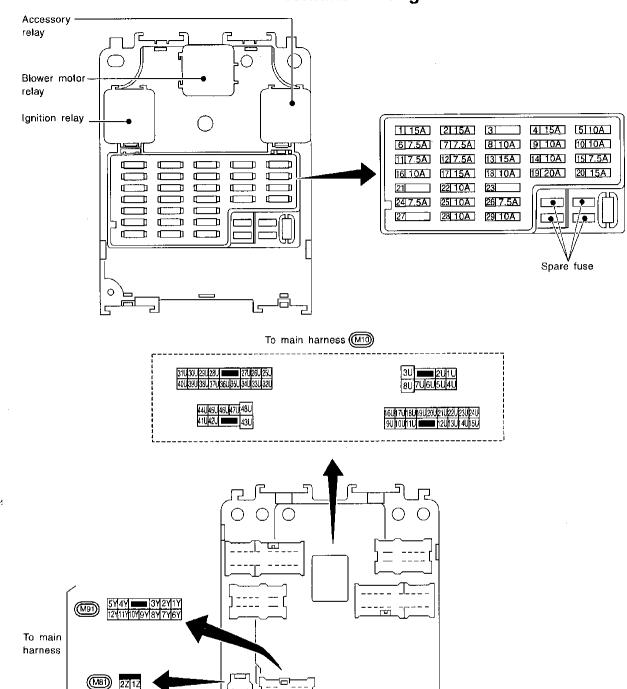


**ENGINE ROOM HARNESS** 



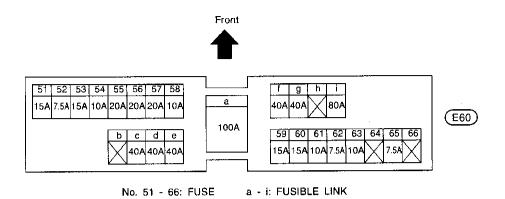
**BODY HARNESS** 

NBEL0148



To engine room harness

NBEL0149

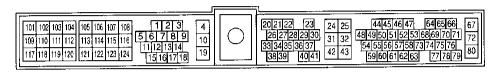


MEL873H

NBEL0150

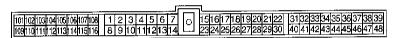
ECM (ECCS CONTROL MODULE) F24







TCM (TRANSMISSION CONTROL MODULE) (M104)





ABS CONTROL UNIT (M54)





SMART ENTRANCE CONTROL UNIT



